

Datasheet

ECL-300 Series

LONMARK® Certified 18-Point Programmable Controllers





Applications

- Meets the requirements of the following applications:
 - Air Handling Units
 - Chillers
 - Boilers
 - Cooling Towers
 - Heat-Exchangers
 - Pumps
 - Lighting Control
- Improves energy efficiency when combined with:
 - CO₂ sensors as part of a demand-controlled ventilation strategy that adjusts the amount of fresh air intake according to the number of building occupants
 - Variable-frequency drives to adjust motor speed according to the instantaneous demand of the application
- Works with a wide range of wireless battery-less sensors

Overview

The ECL-300 Series are microprocessor-based programmable controllers designed to control equipment such as air handling units, chillers, boilers, pumps, and cooling towers. The ECL-300 series can also be used for lighting control and power measurement applications. This controller uses the LonTalk® communication protocol and is LonMark certified as a Static Programmable Device, guaranteeing compatibility and interoperability with other manufacturers' LonMark certified controllers.

This series contains two models as follows: ECL-300 and ECL-350. The ECL-300 series models have universal inputs and outputs that are ideal for controlling a wide range of HVAC equipment. The ECL-350 model has a full-color backlit-display and a jog dial for turn and select navigation to access a wide range of internal controller functions: View, edit, and override values, tune PID loops with system response graphing, view schedule status, and acknowledge alarms.

These controllers work with a wide range of sensors, such as those in the Allure [™] EC-Smart-Vue series of communicating room sensors that feature a backlit-display and graphical menus. These sensors are used for indoor temperature measurement, setpoint adjustment, fan speed selection, and occupancy state override. In addition, this controller is Open-to-Wireless [™] ready, and when paired with the Wireless Receiver, it works with a variety of wireless battery-less sensors and switches.

Custom program this controller using EC-gfxProgram through either EC-Net^{AX} Pro which is powered by the Niagara^{AX} Framework[®] or through any LNS[®]-based software such as Distech Controls' Lonwatcher 3. This allows you to quickly and easily create your own control sequences capable of meeting the most demanding requirements of any engineering specification.

Features & Benefits

- Use the EC-gfxProgram's state-of-the-art visual programming wizard to customize controller operation to meet specific
 engineering requirements. EC-gfxProgram is accessible in both Niagara^{AX} Framework-based and LNS-based software,
 allowing you to work with your preferred network management platform.
- Accelerate custom programming development by using pre-built HVAC control sequences supplied with EC-gfxProgram.
- Available with an optional Wireless Receiver that supports up to 28 wireless inputs, letting you create wire-free installations and use various wireless battery-less sensors and switches.
- LONMARK Static Programmable Device certified, guaranteeing interoperability with other manufacturers' LONMARK certified controllers.
- With 10 software configurable universal inputs and 8 software configurable universal outputs, this controller covers all small to medium-size industry-standard HVAC applications. Four of these inputs also support fast pulse count reading up to 50 Hz frequency for gas, water, and electric meters.
- 0-20mA inputs and outputs have a jumper that eliminates the need for external resistors.
- Highly accurate universal inputs support thermistors and resistance temperature detectors (RTDs) that range from 0
 Ohms to 350 000 Ohms, giving you the freedom of using your preferred or engineer-specified sensors, in addition to any
 existing ones.
- Rugged hardware Inputs and Outputs eliminate need for external protection components, such as diodes for 12V DC relays.

ECL-300 Series Controllers





Model	ECL-300	ECL-350
Points	18-Point Controller	18-Point Controller with Color Display
Universal hardware inputs	10 ¹	10 ¹
Allure EC-Smart-Vue ²	12	12
Wireless inputs ³	28	28
15 Vdc Power Supply		
Universal outputs	8	8
Operator interface: Interactive color display to monitor and override controller parameters		•
Product Number	CDIL-300X-00	CDIL-350X-00

- 1. The first four inputs are software configurable for pulse counting up to 50 Hz and are compatible with an S0 rated (optically-isolated) output.
- 2. A controller can support a maximum of two Allure EC-Smart-Vue models equipped with a CO₂ sensor. The remaining connected Allure EC-Smart-Vue models must be without a CO₂ sensor.
- 3. All controllers are Open-to-Wireless ready. Available when an optional Wireless Receiver is connected to the controller. Some wireless sensors may use more than one wireless input from the controller.

Recommended Applications

Model	ECL-300	ECL-350
Air Handling Unit		
Chiller		
Boiler		
Cooling Tower		
Pumps		

Additional Features & Benefits for the ECL-350 Model



The ECL-650 has a large color backlit-display that allows an operator to have immediate access to internal controller data.

- View, edit, and override values. The status is color coded to show if the value is in alarm or overridden.
- Visually tune PID loops with system response graphing.
- View active alarm list including details and acknowledge alarms.
- Create a list of favorites to provide quick access to commonly-used values.
- Multi-User access management.
- Multilingual interface: English, French, German, etc.

Open-to-Wireless Series - Controller Wireless Receiver Add-on



To reduce the cost of installation, and minimize the impact on existing partition walls, the Wireless Receiver enables these controllers to communicate with a line of wireless battery-less room sensors and switches. These Wireless Receivers are available in EnOcean 315MHz and 868.3MHz versions.

Note that controllers have one wireless port to support a single Wireless Receiver.

For more information about the EnOcean and Open-to-Wireless technologies, refer to the Open-to-Wireless Solution Guide. For more information about the Wireless Receiver module, refer to the <u>Wireless Receiver Datasheet</u>. These documents can be found on our web site.

2/8 ECL-300 Series

EC-Net^{AX} Solution

The EC-Net^{AX} multi-protocol integration solution is webenabled and powered by the Niagara^{AX} Framework, establishing a fully Internet-enabled, distributed architecture for real-time access, automation and control of devices. The EC-Net^{AX} open framework solution creates a common development and management environment for integration of LonWorks[®], BACnet[®] and other protocols. Regardless of manufacturer and protocol, the EC-Net^{AX} system provides a unified modeling of diverse systems and data, providing one common platform for development, management and enterprise applications.



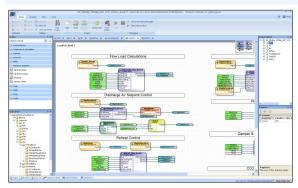
LONWORKS Network Services (LNS)

The LNS® client-server platform allows multiple users, running different LNS-compatible applications, to access a common source for directory, installation,

management, monitoring and control services for the network system being managed. Distech Controls' Lonwatcher is an example of a LNS-based network management tool that can use Plug-Ins to configure and monitor controllers and devices in the control system.

EC-Net^{AX} Wizards and LNS Plug-Ins

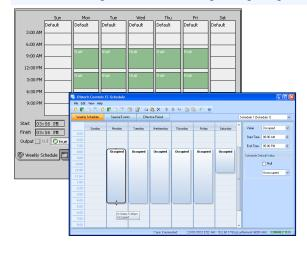
EC-gfxProgram Graphical Programming Interface (GPI)



Distech Controls' EC-gfxProgram is a programming tool that allows you to quickly create control sequences by "dragging and dropping" block objects and then linking the objects with a simple "click, select and release". Select objects from an extensive library of over 100 commonly used functions as well as create your own custom blocks. With a user-friendly interface and intuitive programming environment, HVAC programming could not be easier. Refer to the EC-gfxProgram datasheet for more information.

- Program both ECP and ECL Series LonWorks and ECB Series BACnet controllers with the same tool.
- Supplied as freeware there are no associated licensing costs.
- Live debugging allows user to view code execution, input/output values and to detect errors in real-time.
- A code library for managing your favorite or most commonly used code or code sections.

EC-Net^{AX} Scheduling / EC-Schedule LNS Plugin / EC-gfxProgram EC-Schedule



Configure the controller's built-in schedules and holidays from the EC-Net^{AX} solution (ECB and ECL series controllers), LNS (ECL series controllers), or directly from within EC-*gfx*Program (ECB and ECL series controllers) with an easy-to-use point, drag, and click interface. It features a weekly schedule for regular, repeating, events by "time-of-day" and "day-of-week", while a holiday schedule is available to define events for specific days.

- Easily configure schedules using a graphical slider.
- Allows you to easily copy and paste entries. Duplicate a schedule entry for Monday to Friday.
- Special events allow you to set exceptions such as holidays to a schedule.
- Holidays can be set for recurring events such as the 9th day, or the 3rd Thursday of a given month.
- A schedule has an effective period during which it is active.
- Schedule provides Next State and Time to Next State that are ideal for use with programming functions such as Optimum Start or Morning Warm Up.

ECL-300 Series

Complementary Products

Temperature Sensors

Allure EC-Smart-Vue Series



Line of communicating room temperature sensors with communication jack, a backlit-display and configurable graphic menus that allow occupants to set occupancy, setpoint adjustment, fan speed, or any other system parameters. Models are available with any combination of the following options: Humidity sensor, motion sensor, and CO₂ sensor. The ECO-Vue™ icon (🗳) shows how environmentally-friendly the zone's energy consumption is in real time.

Allure EC-Sensor Series



Line of discrete temperature sensors. Models are available with the following options: Communication jack, occupancy override button, setpoint adjustment, and fan speed selection.

Open-to-Wireless Sensors and Switches

Allure Wireless Battery-less ECW-Sensor Series



Line of wireless, battery-less room temperature sensors. Models are available with the following options: Occupancy override button, setpoint adjustment, and fan speed selection.

These sensors are available in EnOcean 315MHz and 868.3MHz versions. The controller must be equipped with a Wireless Receiver.

Wireless Sensors and Switches



A wide range of self-powered wireless sensors and switches, including the following: Motion detector and light sensor, 2-/4-channel wireless light switches (North American and European models), outdoor temperature sensor, surface temperature contact sensor, duct temperature sensor, and more.

These sensors are available in EnOcean 315MHz and 868.3MHz versions. The controller must be equipped with a Wireless Receiver.

For more information about the available wireless sensors and switches, refer to the Open-to-Wireless Solution Guide which can be found on our web site.

Relay and Relay Base

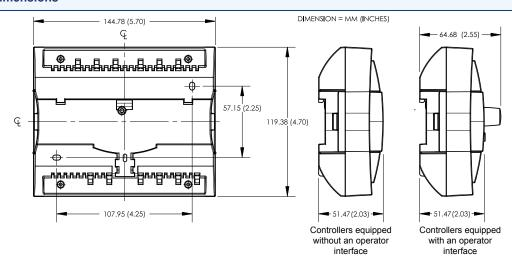


A SPDT (NO/NC) dry contact relay with a 12VDC coil. This relay's low-power coil allows a controller's universal output to control high-power loads. Optional hardware available includes a din-rail mountable socket base and a red LED for relay status indication.

For more information on these or other Distech Controls products, refer to our web site.

4/8 ECL-300 Series

Controller Dimensions



Product Specifications

Power		Inputs	
Voltage	24VAC/DC; ±15%; 50/60Hz; Class 2	Input Types	Universal; software configurable
Protection	3.0A user-replaceable fuse	-Voltage	- 0 to 10VDC (40kΩ input impedance)
Power Consumption			- 0 to 5VDC (high input impedance)
- ECL-300	16 VA typical plus all external loads ¹ , 38 VA max.	-Current	0 to 20mA with 249Ω jumper configurable
- ECL-350	19 VA typical plus all external loads ¹ , 41 VA max.		internal resistor
Interoperability		-Digital	Dry contact
Communication	LonTalk protocol	-Pulse	UI1 to UI4; 50Hz maximum; Min 10ms On/10ms Off
Transceiver	FT 5000 Free Topology Smart Transceiver		- SO output compatible
Channel	TP/FT-10; 78Kbps		UI5 to UI10: 1Hz maximum; Min 500ms On/500ms
LONMARK Interoperability	Version 3.4		Off
Guidelines			- Dry contact
Device Class	Static Programmable Device	-Resistor	0 to 350 K Ω . All thermistor types that operate in this
LONMARK Functional			range are supported. The following temperature
Profile			sensors are pre-configured:
- Input objects	Open-Loop Sensor #1	Thermistor	10KΩ Type 2, 3 (10KΩ @ 25°C; 77°F)
- Output objects	Open-Loop Actuator #3	Platinum	Pt1000 (1KΩ @ 0°C; 32°F)
- Node object	Node object #0	Nickel	RTD Ni1000 (1KΩ @ 0°C; 32°F)
- Real Time Clock	Real Time Keeper #3300		RTD Ni1000 (1KΩ @ 21°C; 69.8°F)
- Scheduler	Scheduler #20020	Input Resolution	16-bit analog / digital converter
- Calendar	Calendar #20030	Power Supply Output	15VDC; maximum 200mA (10 inputs × 20mA each)
- Programmable Device	Static Programmable Device #410	Outputs	
Hardware		Universal	Linear (0-10VDC)
Processor	STM32 (ARM Cortex™ M3) MCU, 32 bit		Digital (on/off), PWM, or floating (0 - 12VDC)
CPU Speed	72 MHz		0-20mA (jumper configurable); software configurable
Memory	1 MB Non-volatile Flash (applications)		Built-in snubbing diode to protect against back-EMF,
	2 MB Non-volatile Flash (storage)		for example when used with a 12VDC relay.
	96 kB RAM		- PWM control: adjustable period from
Real Time Clock (RTC)	Built-in Real Time Clock with rechargeable battery		2 to 65sec.
	Network time synchronization is initially required		- Floating control:
RTC Battery	20 hours charge time, 20 days discharge time		- Min pulse on/off: 500msec.
	Up to 500 charge / discharge cycles		- Adjustable drive time period
Status Indicator	Green LEDs: power status & LON TX		- 60mA maximum @ 12VDC (60°C; 140°F)
	Orange LEDs: service & LON RX	Load resistance	- Minimum 200 Ω for 0-10VDC and 0-12VDC outputs
Communication Jack	LON [®] mono audio jack		- Maximum 500Ω for 0-20mA output
Environmental		Auto-reset fuse	- 60mA @ 60°C; 140°F
Operating Temperature	0°C to 50°C; 32°F to 122°F		- 100mA @ 20°C; 68°F
Storage Temperature	-20°C to 50°C; -4°F to 122°F	Output Resolution	10-bit digital / analog converter
Relative Humidity	0 to 90% Non-condensing	·	

External loads must include the power consumption of any connected modules such as an Allure EC-Smart-Vue. Refer to the respective module's datasheet for related power consumption information.

ECL-300 Series 5/8

Product Specifications (continued)

Enclosure	
Material	FR/ABS
Color	Black & blue casing & grey connectors
Dimensions	
- ECL-300	5.7 L × 4.7 W × 2.03" H (144.78 × 119.38 × 51.47mm)
- ECL-350	5.7 L × 4.7 W × 2.55" H (144.78 × 119.38 × 64.68mm)
Shipping Weight	
- ECL-300	0.97lbs (0.44kg)
- ECL-350	1.08lbs (0.49kg)
Wireless Receiver ¹	
Communication	EnOcean wireless standard
Number of wireless	28

Supported Wireless Wireless Receiver (315)

Receivers Wireless Receiver (868)
Cable Telephone cord
- Connector 4P4C modular jack
- Length 6.5ft; 2m

Standards and Regulation

inputs²

CE -Emission EN61000-6-3: 2007; Generic standards for

residential, commercial and light-industrial

environments

-Immunity EN61000-6-1: 2007; Generic standards for

residential, commercial and light-industrial

environments

FCC This device complies with FCC rules

part 15, subpart B, class A

FC (E

UL Listed (CDN & US)

UL916 Energy management equipment

Material³

Plastic housing, UL94-5VB flammability rating

Plenum rating per UL1995



CEC Appliance Database Appliance Efficiency Program⁴

- Available when an optional external Wireless Receiver module is connected to the controller. Refer to the Open-to-Wireless Solution Guide for a list of supported EnOcean wireless modules.
- 2. Some wireless modules may use more than one wireless input from the controller.
- 3. All materials and manufacturing processes comply with the RoHS directive And are marked according to the Waste Electrical and Electronic Equipment (WEEE) directive .
- 4. California Energy Commission's Appliance Efficiency Program: The manufacturer has certified this product to the California Energy Commission in accordance with California law.

ECL-350 Display

Display Type Backlit-color LCD

Display Resolution 400 W \times 240 H pixels (WQVGA) Effective Viewing Area 2.4 L \times 1.4" H (61.2 \times 36.7mm)

2.8" (71mm) diagonal

Menu Navigation Jog dial turn and select navigation with Exit button

Allure EC-Smart-Vue

Communication RS-485

Number of sensors per Up to 12, in daisy-chain configuration

controller

Cable Cat 5e, 8 conductor twisted pair

Connector RJ-45

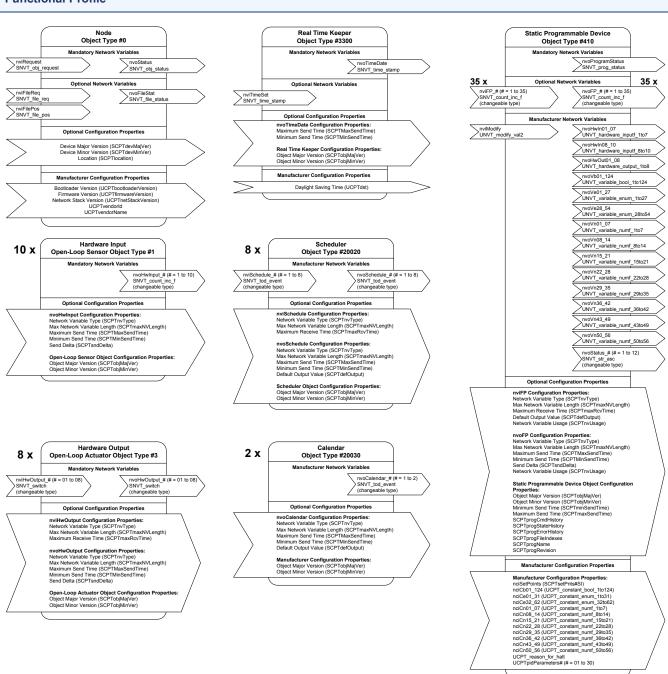
Communication Protocols





6/8 ECL-300 Series

Functional Profile



ECL-300 Series 7/8

Total Quality Commitment
All Distech Controls product lines are built to meet rigorous quality standards. Distech Controls is an ISO 9001 registered company.
©, Distech Controls Inc., 2012. All rights reserved. Specifications subject to change without notice. Images are simulated. Distech Controls, the Distech Controls logo, Open-to-Wireless, Innovative Solutions for Greener Buildings, ECO-Vue, and Allure are trademarks of Distech Controls Inc.; LonWorks, LON, LonMark, LNS, LonTalk are registered trademarks of Echelon Corporation; Niagara ^{AX} Framework is a registered trademark of Tridium, Inc.; ARM Cortex is a registered trademark of ARM Limited; BACnet is a registered trademark of ASHRAE; Windows, Visual Basic.Net are registered trademarks of Microsoft Corporation. EnOcean is a registered trademark of EnOcean GmbH. All other trademarks are property of their respective owners.